A Robust Hybrid Approach for Textual Document Classification

Muhammad Nabeel Asim^{*†} Muhammad Usman Ghani Khan[†], Muhammad Imran Malik[‡], Andreas Dengel^{*}, Sheraz Ahmed ^{*} Email: firstname.lastname@dfki.de

*German Research Center for Artificial Intelligence (DFKI), 67663 Kaiserslautern, Germany

[†]National Center for Artificial Intelligence (NCAI), University of Engineering and Technology, Lahore, Pakistan

[‡]National Center for Artificial Intelligence (NCAI), National University of Sciences and Technology, Islamabad, Pakistan

I. ABSTRACT

Text document classification is an important task for diverse natural language processing based applications. Traditional machine learning approaches mainly focused on reducing dimensionality of textual data to perform classification. This although improved the overall classification accuracy, the classifiers still faced sparsity problem due to lack of better data representation techniques. Deep learning based text document classification, on the other hand, benefitted greatly from the invention of word embeddings that have solved the sparsity problem and researchers focus mainly remained on the development of deep architectures. Deeper architectures, however, learn some redundant features that limit the performance of deep learning based solutions. In this paper, we propose a two stage text document classification methodology which combines traditional feature engineering with automatic feature engineering (using deep learning). The proposed methodology comprises a filter based feature selection (FSE) algorithm followed by a deep convolutional neural network. This methodology is evaluated on the two most commonly used public datasets, i.e., 20 Newsgroups data and BBC news data. Evaluation results reveal that the proposed methodology outperforms the state-of-the-art of both the (traditional) machine learning and deep learning based text document classification methodologies with a significant margin of 7.7% on 20 Newsgroups and 6.6% on BBC news datasets.

Index Terms—Text Document Classification, Filter based feature selection, 20 News Group, BBC News, Multi-channel CNN

II. INTRODUCTION

Text classification is extensively being used in several applications such as information filtering, recommendation systems, sentiment analysis, opinion mining, and web searching [1]. Broadly, text classification methodologies are divided into two classes statistical, and rule-based [2]. Statistical approaches utilize arithmetical knowledge, whereas rule-based approaches require extensive domain knowledge to develop rules on the basis of which samples could be classified into a predefined set of categories. Rule-based approaches are not extensively being used because it is a difficult job to develop robust rules which do not need to update periodically.

Previously, researchers performed automatic document text classification by using machine learning classifiers such as Naive Bayes [3], SVM, NN, Decision Trees [4], [5]. In recent years, a number of feature selection algorithms have been proposed which significantly improve the performance of text classification [6], [7], [8], [9]. Although feature selection techniques reduce the dimensionality of data to a certain level, however still traditional machine learning based text classification as trivial feature representation algorithms use a bag of words model which consider unigrams, n-grams or specific patterns as features [10]. Thus, these algorithms do not capture the complete contextual information of data and face the problem of data sparsity.

The problem of data sparsity is solved by word embeddings which do not only capture syntactic but semantic information of textual data as well [11]. Deep learning based text classification methodologies are not only successfully capturing the contextual information of data, but also resolving the data sparsity problems, thus, they are outperforming state-of-the-art machine learning based classification approaches [12], [13].

Primarily in computer vision and NLP, researchers have been trying to develop deeper neural network architectures which could extract a better set of features for classification [14], [15]. However, deeper architectures are not only computationally more expensive but complicated relationships learned by deeper architectures will actually be the outcome of sampling noise in case of small scale datasets. Recent researches showed that deeper architectures extract redundant features which eventually reduce the classification performance [16], [17], [18].

This paper proposes a two stage text classification(TSCNN) methodology, which is a hybrid approach. The first stage relies on the feature selection algorithm where the aim is to rank and remove all irrelevant and redundant features. While the second stage is based on deep learning, where from first stage discriminative features are fed to multi-channel CNN model. In this novel setting, the proposed approach reap the benefits of both traditional feature engineering and automated feature engineering (using deep learning). Extensive evaluation of two commonly used publicly available datasets reveals that the proposed approach outperforms state-of-the-art methods with a significant margin.

III. RELATED WORK

This section provides a birds-eye view on state-of-the-art filter based feature selection algorithms used in statistical based text document classification approaches. Moreover, recent deep learning based text classification methodologies are also briefly described.

Feature selection is considered an indispensable task in text classification as it removes redundant and irrelevant features of the corpus [19]. Broadly, feature selection approaches can be divided into three classes namely wrapper, embedded, and filter [8], [9]. In recent years, researchers have proposed various filter based feature selection methods to raise the performance of document text classification [20].

Document frequency [21] is the simplest metric used to rank the features in training data by utilizing the presence of a certain feature in positive and negative class documents respectively. Another simplest feature selection algorithm namely Accuracy (ACC) is the difference between true positive and false positive of a feature [22]. ACC is biased towards true positive (t_p) because it assigns a higher score to those features which are more frequent in positive class. In order to tackle the biaseness, an advanced version of ACC namely Balanced Accuracy Measure (ACC2) was introduced which is based on true positive rate (t_{pr}) and false positive rate (f_{pr}) . Although ACC2 resolves the issue of class unbalance through normalizing true and false positives with the respective size of the classes, however, ACC2 assigns the same rank to those features which reveal same difference value $(|t_{pr} - fpr|)$ despite having different t_{pr} or f_{pr} .

Furthermore, Information Gain (IG) is another commonly used feature selection algorithm in text classification [23]. It determines whether the information required to predict the target class of a document is raised or declined through the addition or elimination of a feature. Likewise, Chi-squared (CHISQ) considers the existence or non-existence of a feature to be independent of class labels. CHISQ does not reveal promising performance when the dataset is enriched with infrequent features, however, its results can be raised through pruning [22], [24].

Odds Ratio (OR) [25] is the likelihood ratio among the occurrence of a feature and the absence of a feature in the certain document. It gives the highest rank to the rare features. Thus, it performs well with fewer features, however, its performance starts getting deteriorated with the increasing number of features. Similarly,Distinguish Feature Selector (DFS) [26] considers those features to be more significant which occur more frequently in one class and less frequent in other classes. Furthermore, Gini Index is used to estimate the distribution of a feature over given classes. Although it was originally used to estimate the GDP_per_Capita, however, in text classification, it is used to rank the features [27].

It is considered that deep learning models automate the process of feature engineering, contrarily, recent research in computer vision reveals that deep learning models extract some irrelevant and redundant features [18]. In order to raise the performance of text document classification, several researchers have utilized diverse deep learning based methodologies. For instance, Lai et al. [28] proposed a Bidirectional recurrent structure in a convolutional neural network for text classification. This recurrent structure captures the contextual information while learning word representations and produced less noise as compared to the trivial window based convolutional network. Moreover, a max pooling layer was used in order to select highly significant words. Through combining recurrent structure and max-pooling layer, they utilized the benefits of both convolutional and recurrent neural networks. The approach was evaluated on sentiment analysis, topic classification, and writing style classification.

Aziguli et al. [2] utilized hybrid deep learning methods and proposed denoising deep neural network (DDNN) based on restricted Boltzmann machine (RBM), and denoising autoencoder (DAE). DDNN alleviated noise and raised the performance of feature extraction. Likewise, in order to resolve the problem of computing high dimensional sparse matrix for the task of text classification, Jiang et al. [12] proposed hybrid text classification model which was utilizing deep belief network (DBN) for feature extraction, and softmax regression to classify given text. They claimed that the proposed hybrid methodology performed better than trivial classification methods on two benchmark datasets.

Moreover, Huang et al. [29] utilized deep belief networks in order to acquire emotional features from speech signals. Extracted features were fed to non-linear support vector machine (SVM) classifier and in this way a hybrid system was established for the task of identifying emotions from speech. Zhou et al. [30] presented an algorithm namely active hybrid deep belief network (semi-supervised) for the task of sentiment classification. In their two fold network, first, they extracted features using restricted Boltzmann machines and then preceding hidden layers learned the comments using convolutional RBM (CRBM).

Kahou et al. [31] revealed that dropout performance could be further enhanced by using Relu unites rather than maxout units. Srivastava et al [32] revealed that dropout technique raises the performance of all neural networks on several supervised tasks like document classification, speech recognition, and computational biology.

Liu et al. [33] presented an attentional framework based on deep linguistics. This framework incorporated concept information of corpus words into neural network based classification models. MetaMap and WordNet were used to annotate biomedical and general text respectively. Shih et al. [32] purposed the novel use of Siamese long short-term memory (LSTM) based deep learning method to better learn document representation for the task of text classification.

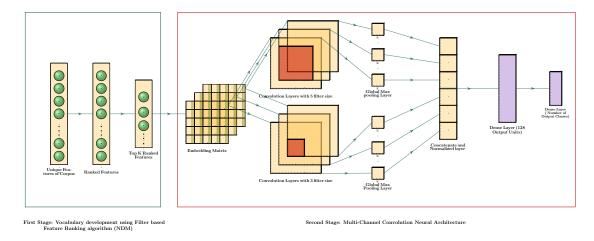


Fig. 1: Proposed Two Stage Classification Methodology

IV. METHODOLOGY

This section briefly describes the proposed methodology of two stage text classification shown in Figure 1. First stage, is dedicated for feature selection where irrelevant and redundant features are removed using Normalized Difference Measure (NDM). While second stage use multi-channel CNN model for the classification of textual documents into predefined categories based on discriminative patterns extracted by convolution layers.

A. Discriminative Feature Selection

To develop the vocabulary of most discriminative features, we remove all punctuation symbols and non-significant words (stop words) as a part of the preprocessing step. Furthermore, in order to rank the terms based on their discriminative power among the classes, we use filter based feature selection method named as Normalized Difference Measure (NDM)[6]. Considering the features contour plot, Rehman et al. [6] suggested that all those features which exist in top left, and bottom right corners of the contour are extremely significant as compared to those features which exist around diagonals. State-of-theart filter based feature selection algorithms such as ACC2 treat all those features in the same fashion which exist around the diagonals [6]. For instance, ACC2 assigns same rank to those features which has equal difference $(|t_{pr} - f_{pr}|)$ value but different t_{pr} and f_{pr} values. Whereas NDM normalizes the difference $(|t_{pr} - f_{pr}|)$ with the minimum of t_{pr} and f_{pr} $(\min(t_{pr}, f_{pr}))$ and assign different rank to those terms which have same difference value. Normalized Difference Measure (NDM) considers those features highly significant which have the following properties:

- High $|t_{pr} f_{pr}|$ value.
- t_{pr} or f_{pr} must be close to zero.
- If two features got the same difference $|t_{pr} t_{pr}|$ value, then a greater rank shall be assigned to that feature which reveal least min (t_{pr}, f_{pr}) value.

Mathematically NDM is represented as follows:

$$NDM = \frac{|t_{pr} - f_{pr}|}{\min(t_{pr}, f_{pr})} \tag{1}$$

where t_{pr} refers to true positive rate and f_{pr} refers to false positive rate. True positive rate is the ratio between the number of positive class documents having term t and the size of positive class. False positive rate is the ratio between the number of negative class documents having term t and the size of negative class.

B. Multi-Channel CNN Model

In second stage, a convolutional neural network (CNN) based on three channel is used. Each channel has two wide convolutional layers with 16 filters of size 5 and 3 respectively. We use multi-Channel CNN model to extract a variety of features at each channel by feeding different representation of features at the embedding layer. The first channel contains features obtained from FastText embedding provided by Mikolov et al. [34]. These pre-trained word vectors were developed after training the skip-gram model on Wikipedia 2017 documents, UMBC web base corpus, and statmt.org news dataset using Fasttext¹ API. There are total one million words provided with pre-trained word vectors of dimension 300, whereas the other two channels are exploiting randomly initialized embedding layers. Finally, the features of all three channels are concatenated to form a single vector. All wide convolution layers are using Tanh as activation function and allow every feature to equally take part while convolving. Each convolution layer is followed by a global max pooling layer which extracts the most discriminative feature from yielded feature maps. After global max pooling, all discriminative features are concatenated and normalized using L2 normalization technique. These normalized features are then passed to a fully connected layer which has 128 output units and using relu as the activation function. Finally, last fully connected layer use softmax as activation function and acts as a classifier.

¹https://fasttext.cc/

V. EXPERIMENTAL SETUP

This section describes the experimental setup used to evaluate the integrity of proposed text classification methodology on two benchmark datasets namely BBC News and 20 News-Group.

In our experimentation, CNN is trained on two different versions of each dataset. In the first version named as Standard CNN (SCNN), the entire vocabulary of each dataset obtained after preprocessing is fed to the model. Whereas, in the second version named as Two Stage CNN (TSCNN), after preprocessing, the vocabulary of each class is ranked using filter based feature selection algorithm namely NDM and then only top k ranked features of each class are selected to feed the embedding layer of underlay model. Top 1000 features of BBC, and 10,000 features of 20 Newsgroup dataset are selected and only these selected features are fed to the embedding layer of each channel. Furthermore, as 20 Newsgroup dataset has more unique features as compared to BBC dataset, so in final vocabulary, for 20 Newsgroup dataset we select more features as compared to BBC news dataset. Keeping only top 1000, and 10,000 features, two vocabularies of size 4208 and 41701 are constructed for respective datasets. Since the features are ranked on class level, therefore, many features overlap in different classes.

For experiments, we use 20 newsgroup dataset which has a standard split of 70% training samples, and 30% test samples. We use 10% of training samples for validation. Moreover, BBC news dataset has no standard split, therefore, we consider 60% of data for training, 10% for validation, and 30% for testing.

Table I summarizes the statistics of two datasets (20News-Group, BBC News) used in our experimentation.

Dataset	Total Documents	Number of features	Number of Classes	Min Class Size	Max Class Size
20 NewsGroup	18846	41520	20	628	998
BBC News	2225	34318	5	386	511

TABLE I: Statistics of 20newsgroup and BBC datasets

RMSprop is used as an optimizer with learning rate of 0.001 and categorical cross-entropy is used as a loss function. Batch size of 50 is used and we train the model for 20 epochs.

VI. RESULTS

This section provides detailed insight and analysis of several experiments performed to uncover pros and cons of the proposed approach in comparison standard CNN model (SCNN). To evaluate the effect of irrelevant and redundant features on the performance of convolutional neural network, we have also shown confusion matrices to reveal the performance of two stage classification and standard CNN methodologies. Moreover, we also compare the performance of proposed two stage classification methodology with the state-of-the-art machine and deep learning based text classification methodologies.

Figure 2 shows the accuracy of proposed two stage classification, and standard CNN classification methodologies on the validation set of 20 newsgroup, and BBC news datasets respectively.

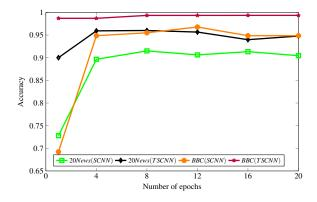


Fig. 2: Accuracy values produced by two stage classification methodology, and standard CNN model on validation set of two benchmark datasets 20 newsgroup, and BBC news

For 20 newsgroup dataset, the accuracy of standard CNN classification methodology begins at low of 73% as compared to the accuracy of two stage (TSCNN) classification methodology which reveals a promising figure of 90%. This performance gap occurs due to lack of discriminative features in standard CNN. TSCNN is fed with highly discriminative features, whereas the standard CNN model extracts significant features from given vocabulary on its own. This is why standard CNN performance gets improve until 4 epochs as compared to TSCNN whose performance increases slightly. However, the standard CNN model still does not manage to surpass the promising performance of TSCNN at any epoch.

Likewise, for BBC news dataset, both models depict similar performance trend as discussed for 20 newsgroup dataset.

Figure 3 compares the loss values produce by TSCNN and SCNN at different epochs of two datasets.

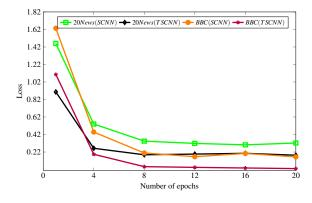


Fig. 3: Loss values produced by two stage classification methodology, and standard CNN model on validation set of two benchmark datasets 20 newsgroup, and BBC news

For 20 newsgroup dataset, at first epoch, there is a difference of 0.55 between the loss values of TSCNN and SCNN, due to the fact that the vocabulary of unique words fed to TSCNN is noise free and it has to learn more discriminative features from a vocabulary of irrelevant and redundant features. On the other hand, complete vocabulary was fed to SCNN which contains both relevant and irrelevant features. The assumption was that SCNN will automatically select relevant features and discard which are unimportant. Furthermore, SCNN was unable to remove noise effectively since there is a gap of almost 0.2 between the losses of SCNN and TSCNN after 8th epochs.

Similarly, for BBC news dataset, both models have revealed a similar trend as discussed for 20 newsgroup dataset.

To evaluate the effect of noise on the performance of TSCNN and SCNN we have shown confusion matrices for both datasets.

Figure 4 illustrates that in the case of standard CNN classes like *talk.politics.misc* and *talk.religion.misc* are slightly confused with classes *talk.politics.guns* and *alt.atheism* respectively. However classes like *sci.electronics* and *comp.graphics* are confused with many other classes.

On the other hand, confusion matrix of TSCNN confirms that the confusion between the classes is resolved by using two stage classification methodology which develops a vocabulary of discriminative words. It can also be confirmed by observing the accuracy of the classes such as *talk.religion.misc*, *sci.electronics* and *comp.os.ms-windows.misc* were increased from 61%, 69% and 74% to 83%, 91% and 92% respectively.

Similarly, the confusion matrices for BBC News Datasets are also shown in figure 5, which also demonstrate the same phenomenon mentioned before. As it can be clearly seen that *business* and *entertainment* classes are confused with other classes when classified using standard CNN. Whereas, two stage classification discard the inter-class dependencies almost completely as the accuracy of *business* and *entertainment* classes increases from 92% to 99% and 100% respectively.

A. Comparison with state-of-the-art

This section provides insight into the presented hybrid approach in comparison to the state-of-the-art machine and deep learning based methodologies.

Table II illustrates the results of the proposed methodology, and 12 well known methods from literature including stateof-the-art results produced by machine and deep learning methodologies on 20 newsgroup and BBC news datasets.

In order to improve the performance of machine learning based text classification, Rehman et al. [6] proposed a filter based feature selection algorithm namely Normalized Difference Measure (NDM). They compared its performance with seven state-of-the-art feature selection algorithms (ODDS, CHI, IG, DFS, GINI, ACC2, POISON) using SVM, and Naive Bayes classifiers. Their experimentation proved that the removal of irrelevant and redundant features improves the performance of text classification. They reported the highest macro F_1 score of 75% on 20 newsgroup dataset. Lately, Rehman et al. [20] proposed a new version of NDM and named it as MMR. MMR outperformed NDM with the figure of 9%. Moreover, Shirsat et al. [35] performed sentiment identification on sentence level using positive, and negative words list provided by Bing Liu dictionary. Their proposed methodology marked the performance of 96% with SVM classifier on BBC news dataset. Recently, Pradhan et al. [37] compared the performance of several classification algorithms (SVM, Naive Bayes, Decision Tree, KNN, Rocchio) on number of news datasets. They extrapolated that SVM outperformed other four classifiers on all datasets. SVM produced the performance figure of 86%, and 97% on 20 newsgroup and BBC news datasets. Elghannam [38] used the bi-gram frequency for the representation of the document in a typical machine learning based methodology. The proposed approach did not require any NLP tools and alleviated data sparsity up to great extent. They reported the f_1 score of 92% on BBC news dataset.

Wang et al. [39] presented transfer learning method in order to perform text classification for cross-domain text. They performed experimentation on six classes of 20 newsgroup dataset and managed to produce the performance of 95%.

On the other hand, researchers have utilized deep learning based diverse methodologies to raise the performance of text classification. For instance, the convolutional neural network based on Bi-directional recurrent structure [28] successfully extracted the semantics of underlay data. It produced the performance of 96.49% on four classes (politics,comp,religion,rec) of 20 newsgroup dataset. Likewise, Aziguli et al. [2] proposed denoising deep neural networks exploited restricted boltzmann machine and denoising autoencoder to produce the performance of 75%, and 97% on 20 newsgroup, and BBC datasets respectively. Whereas, deep belief network and softmax regression were combinely used [12] to select discriminative features for text classification. Combination of both managed to mark the accuracy of 85% on 20 newsgroup dataset. Moreover, a deep linguistics based framework [33] utilized WordNet, and MetaMap to extend concept information of underlay text. This approach produced the accuracy of just 69% on 20 newsgroup dataset. Similarly, in order to improve the learning of document representation, siamese long short-term memory (LSTM) based deep learning methodology was proposed [13] which revealed the performance of 86% on 20 newsgroup dataset. Camacho-Collados and Pilehvar[36] revealed effective preprocessing practices in order to train word embeddings for the task of topic categorization. Their experimentation utilized two versions of CNN namely standard CNN with ReLU, and standard CNN with the addition of recurrent layer (LSTM) to produce the accuracy of 97% on BBC, and 90% on 20 newsgroup datasets using 6 classes only.

The proposed two stage classification methodology has outperformed state-of-the-art machine and deep learning based methodologies. Moreover, in order to reveal the impact of feeding discriminative feature based vocabulary, we compare the proposed two stage classification methodology with the standard convolutional neural network.

Table II clearly depicts that simple CNN produces the F_1 score of 94%, and 82% on BBC, and 20 newsgroup datasets respectively using SCNN. Whereas, TSCNN reveals the f1-score of 99% and 91% on BBC, and 20 newsgroup datasets using the set of features ranked by NDM.

VII. CONCLUSION

This paper proposes a two stage classification methodology for text classification. Firstly, we employ filter based feature selection algorithm(NDM) to develop noiseless vocabulary.




Fig. 4: Confusion Matrices of TSCNN and SCNN for 20 Newsgroup dataset

		Dataset				
Text Classification System	Method	BBC News		20 News group		
		Accuracy (%)	F1 Measure	Accuracy	F1 Measure	
Rehman et al. [2017] [6]	NDM,	_	_	_	75.1	
	SVM, NB	-	-	-	/3.1	
Rehman et al. [2018] [20]	MMR,	-	-	-	84.0	
	SVM, NB					
Lai et al. [2015b] [28]	Modified CNN	-	-	-	96.49 on 4 classes	
	Modified CNN				(comp, politics, rec, and religion)	
Aziguli et al. [2017b][2]	Auto encoder	92.86	92.67	73.78	73.49	
Jiang et al. [2018b][12]	DBN+Softmax	-	-	85.57	-	
Liu et al. [2017b][33]	Deep Learning and	-	-	69.82		
	meta-thesaurus				-	
Shih et al. [2017b][13]	LSTM	-	-	86.2	-	
Shirsat et al. [2019][35]	SVM, NB	96.46	-	-	-	
Camacho [2017] [36]	CNN, LSTM	97.0	-	90.9 for topic categorization	-	
Pradhan et al. [2017] [37]	ML classifiers Comparison	97.67	-	86.70	-	
Elghannam [2019] [38]	Feature representation, ML classifier	92.6	92.6		-	
Wang et al. [2019] [39]	Cross domain Transfer learning	-	-	95.62 (six categories)	-	
Standard CNN Model	Multi Channel CNN	94.6	94.4	82.76	82.57	
Proposed Two Stage	Feature Engineering, Multi Channel CNN	99.251	99.256	91.729	91.746	
Classification Methodology	reature Engineering, Multi Chainler CNN					

TABLE II: Performance Comparison of two stage classification methodology with state-of-the-art machine and deep learning methodologies on two bench mark datasets in terms of Accuracy and F_1 measure

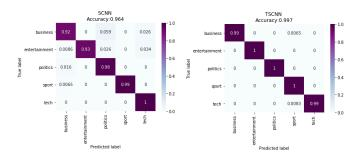


Fig. 5: Confusion Matrices of TSCNN and SCNN for BBC News dataset

Secondly, this vocabulary is fed to a multi-channel convolutional neural network, where each channel has two filters of size 5, and 3 respectively and 2 dense layers. Trivial convolutional layers, do not convolve all the features equally, this is why wide convolutional layers are used. Experimental results reveal that instead of feeding the whole vocabulary to CNN model, vocabulary of most discriminative features produces better performance. In future, we will assess the performance of the proposed two stage classification methodology using RNN, and Hybrid deep learning methodologies. Moreover, other renowned feature selection algorithms will be applied in first stage of proposed methodology.

References

- [1] C. C. Aggarwal and C. Zhai, "A survey of text classification algorithms," in *Mining text data*. Springer, 2012, pp. 163–222.
- [2] W. Aziguli, Y. Zhang, Y. Xie, D. Zhang, X. Luo, C. Li, and Y. Zhang, "A robust text classifier based on denoising deep neural network in the analysis of big data," *Scientific Programming*, vol. 2017, 2017.
- [3] P. Langley, W. Iba, K. Thompson *et al.*, "An analysis of bayesian classifiers," in *Aaai*, vol. 90, 1992, pp. 223–228.
- [4] L. E. Peterson, "K-nearest neighbor," Scholarpedia, vol. 4, no. 2, p. 1883, 2009.

- [5] X. Luo, J. Deng, J. Liu, W. Wang, X. Ban, and J.-H. Wang, "A quantized kernel least mean square scheme with entropy-guided learning for intelligent data analysis," *China Communications*, vol. 14, no. 7, pp. 1–10, 2017.
- [6] A. Rehman, K. Javed, and H. A. Babri, "Feature selection based on a normalized difference measure for text classification," *Information Processing & Management*, vol. 53, no. 2, pp. 473–489, 2017.
- [7] I. Guyon and A. Elisseeff, "An introduction to variable and feature selection," *Journal of machine learning research*, vol. 3, no. Mar, pp. 1157–1182, 2003.
- [8] T. N. Lal, O. Chapelle, J. Weston, and A. Elisseeff, "Embedded methods," in *Feature extraction*. Springer, 2006, pp. 137–165.
- [9] R. Wald, T. Khoshgoftaar, and A. Napolitano, "Filter-and wrapperbased feature selection for predicting user interaction with twitter bots," in 2013 IEEE 14th International Conference on Information Reuse & Integration (IRI). IEEE, 2013, pp. 416–423.
- [10] Q. Le and T. Mikolov, "Distributed representations of sentences and documents," in *International conference on machine learning*, 2014, pp. 1188–1196.
- [11] T. Mikolov, I. Sutskever, K. Chen, G. S. Corrado, and J. Dean, "Distributed representations of words and phrases and their compositionality," in *Advances in neural information processing systems*, 2013, pp. 3111–3119.
- [12] M. Jiang, Y. Liang, X. Feng, X. Fan, Z. Pei, Y. Xue, and R. Guan, "Text classification based on deep belief network and softmax regression," *Neural Computing and Applications*, vol. 29, no. 1, pp. 61–70, 2018.
- [13] C.-H. Shih, B.-C. Yan, S.-H. Liu, and B. Chen, "Investigating siamese lstm networks for text categorization," in 2017 Asia-Pacific Signal and Information Processing Association Annual Summit and Conference (APSIPA ASC). IEEE, 2017, pp. 641–646.
- [14] C. Szegedy, W. Liu, Y. Jia, P. Sermanet, S. Reed, D. Anguelov, D. Erhan, V. Vanhoucke, and A. Rabinovich, "Going deeper with convolutions," in *Proceedings of the IEEE conference on computer vision and pattern recognition*, 2015, pp. 1–9.
- [15] C.-Y. Lee, S. Xie, P. Gallagher, Z. Zhang, and Z. Tu, "Deeply-supervised nets," in *Artificial Intelligence and Statistics*, 2015, pp. 562–570.
- [16] M. Denil, B. Shakibi, L. Dinh, N. De Freitas *et al.*, "Predicting parameters in deep learning," in *Advances in neural information processing systems*, 2013, pp. 2148–2156.
- [17] B. O. Ayinde and J. M. Zurada, "Clustering of receptive fields in autoencoders," in 2016 International Joint Conference on Neural Networks (IJCNN). IEEE, 2016, pp. 1310–1317.
- [18] B. O. Ayinde, T. Inanc, and J. M. Zurada, "On correlation of features extracted by deep neural networks," *arXiv preprint arXiv:1901.10900*, 2019.
- [19] M. N. Asim, M. Wasim, M. S. Ali, and A. Rehman, "Comparison of feature selection methods in text classification on highly skewed datasets," in 2017 First International Conference on Latest trends in Electrical Engineering and Computing Technologies (INTELLECT). IEEE, 2017, pp. 1–8.
- [20] A. Rehman, K. Javed, H. A. Babri, and N. Asim, "Selection of the most relevant terms based on a max-min ratio metric for text classification," *Expert Systems with Applications*, vol. 114, pp. 78–96, 2018.
- [21] A. Dasgupta, P. Drineas, B. Harb, V. Josifovski, and M. W. Mahoney, "Feature selection methods for text classification," in *Proceedings of the* 13th ACM SIGKDD international conference on Knowledge discovery and data mining. ACM, 2007, pp. 230–239.
- [22] G. Forman, "An extensive empirical study of feature selection metrics for text classification," *Journal of machine learning research*, vol. 3, no. Mar, pp. 1289–1305, 2003.
- [23] Y. Xu and Y. Papakonstantinou, "Efficient lca based keyword search in xml data," in *Proceedings of the 11th international conference* on Extending database technology: Advances in database technology. ACM, 2008, pp. 535–546.
- [24] M. N. Asim, A. Rehman, and M. Idrees, "Effect of pruning on feature ranking metrics in highly skewed datasets in text classification," *INTER-NATIONAL JOURNAL OF COMPUTER SCIENCE AND NETWORK SECURITY*, vol. 17, no. 10, pp. 135–144, 2017.
- [25] J. M. Bland and D. G. Altman, "The odds ratio," *Bmj*, vol. 320, no. 7247, p. 1468, 2000.
- [26] A. K. Uysal and S. Gunal, "A novel probabilistic feature selection method for text classification," *Knowledge-Based Systems*, vol. 36, pp. 226–235, 2012.

- [27] S. Singh and T. Singh, "A new and simplified functional tendon transfer for a dropped hallux," *Indian journal of plastic surgery: official publication of the Association of Plastic Surgeons of India*, vol. 43, no. 1, p. 76, 2010.
- [28] S. Lai, L. Xu, K. Liu, and J. Zhao, "Recurrent convolutional neural networks for text classification," in *Twenty-ninth AAAI conference on* artificial intelligence, 2015.
- [29] C. Huang, W. Gong, W. Fu, and D. Feng, "A research of speech emotion recognition based on deep belief network and svm," *Mathematical Problems in Engineering*, vol. 2014, 2014.
- [30] S. Zhou, Q. Chen, and X. Wang, "Active semi-supervised learning method with hybrid deep belief networks," *PloS one*, vol. 9, no. 9, p. e107122, 2014.
- [31] S. E. Kahou, C. Pal, X. Bouthillier, P. Froumenty, Ç. Gülçehre, R. Memisevic, P. Vincent, A. Courville, Y. Bengio, R. C. Ferrari et al., "Combining modality specific deep neural networks for emotion recognition in video," in *Proceedings of the 15th ACM on International* conference on multimodal interaction. ACM, 2013, pp. 543–550.
- [32] N. Srivastava, G. Hinton, A. Krizhevsky, I. Sutskever, and R. Salakhutdinov, "Dropout: a simple way to prevent neural networks from overfitting," *The Journal of Machine Learning Research*, vol. 15, no. 1, pp. 1929–1958, 2014.
- [33] M. Liu, G. Haffari, W. Buntine, and M. Ananda-Rajah, "Leveraging linguistic resources for improving neural text classification," in *Proceedings* of the Australasian Language Technology Association Workshop 2017, 2017, pp. 34–42.
- [34] T. Mikolov, E. Grave, P. Bojanowski, C. Puhrsch, and A. Joulin, "Advances in pre-training distributed word representations," in *Proceedings* of the International Conference on Language Resources and Evaluation (LREC 2018), 2018.
- [35] V. S. Shirsat, R. S. Jagdale, and S. N. Deshmukh, "Sentence level sentiment identification and calculation from news articles using machine learning techniques," in *Computing, Communication and Signal Processing.* Springer, 2019, pp. 371–376.
- [36] J. Camacho-Collados and M. T. Pilehvar, "On the role of text preprocessing in neural network architectures: An evaluation study on text categorization and sentiment analysis," arXiv preprint arXiv:1707.01780, 2017.
- [37] L. Pradhan, N. A. Taneja, C. Dixit, and M. Suhag, "Comparison of text classifiers on news articles," *Int. Res. J. Eng. Technol*, vol. 4, no. 3, pp. 2513–2517, 2017.
- [38] F. Elghannam, "Text representation and classification based on bi-gram alphabet," *Journal of King Saud University-Computer and Information Sciences*, 2019.
- [39] D. Wang, C. Lu, J. Wu, H. Liu, W. Zhang, F. Zhuang, and H. Zhang, "Softly associative transfer learning for cross-domain classification," *IEEE transactions on cybernetics*, 2019.