Towards Non-Rigid Reconstruction How to adapt rigid RGB-D reconstruction to non-rigid movements?

Oliver Wasenmüller, Benjamin Schenkenberger and Didier Stricker

German Research Center for Artificial Intelligence (DFKI), Kaiserslautern, Germany {oliver.wasenmueller, benjamin.schenkenberger, didier.stricker}@dfki.de

Keywords: RGB-D reconstruction, non-rigid, human body capture, sparse warp field

Abstract: Human body reconstruction is a very active field in recent Computer Vision research. The challenge is the moving human body while capturing, even when trying to avoid that. Thus, algorithms which explicitly cope with non-rigid movements are indispensable. In this paper, we propose a novel algorithm to extend existing rigid RGB-D reconstruction pipelines to handle non-rigid transformations. The idea is to store in addition to the model also the non-rigid transformation *nrt* of the current frame as a sparse warp field in the image space. We propose an algorithm to incrementally update this transformation *nrt*. In the evaluation we show that the novel algorithm provides accurate reconstructions and can cope with non-rigid movements of up to 5cm.

1 Introduction

The three-dimensional (3D) reconstruction of random objects is a very active field in the Computer Vision community. Several approaches using different types of cameras where proposed, such as monocular cameras, stereo cameras, depth cameras, spherical cameras, etc. Most of them rely on one basic assumption: The captured scene is rigid. This means, there is no movement and the scene geometry is static. In case of reconstructing buildings, streets, machines, etc. this assumption holds and is very useful to simplify the reconstruction problem. However, in reality this is often not applicable, especially when living humans are object of 3D reconstruction. Even if a human tries to stand still, non-rigid movement is included due to breathing, heart beat, muscle fatigue, etc. Thus, methods for handling this non-rigid movement in 3D reconstruction are indispensable.

Therefore, we propose in this paper a novel pipeline performing RGB-D reconstruction by handling explicitly non-rigid movements. We use RGB-D cameras, since they have the advantage of giving immediately information about the 3D geometry at a given point in time. In the literature several approaches, like e.g. KinectFusion (Newcombe et al., 2011), were proposed to perform rigid RGB-D reconstruction. They demonstrate that – despite the cameras low resolution and high noise level – high-quality reconstructions are possible. Therefore, we use these algorithms as basis and extend them in order to cope



Figure 1: In this paper, we propose a non-rigid reconstruction pipeline for human body reconstruction. While parts of the body can move up to 5cm during capturing, the reconstruction stays rigid.

with non-rigid movements. More precisely our contributions are

- an extension of a rigid reconstruction pipeline to a non-rigid reconstruction,
- an incremental method to cope with non-rigid transformations within the image space and
- an extensive evaluation on non-rigid as well as rigid datasets.

The applications for non-rigid human body reconstruction are numerous and cover amongst others an-

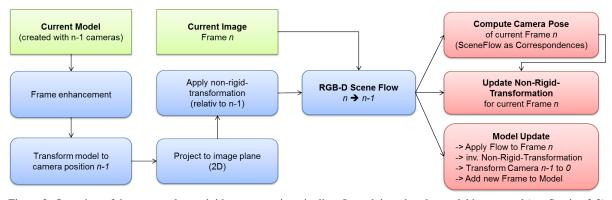


Figure 2: Overview of the proposed non-rigid reconstruction pipeline. In each iteration the model is prepared (cp. Section 3.2) in order to show a similar geometry like the new input frame *n*. After applying a RGB-D scene flow algorithm three central computations are performed (cp. Section 3.3): computation of new camera pose, computation of non-rigid-transformation for next iteration and update of rigid model.

thropometric measurement extraction (Wasenmüller et al., 2015), virtual try-on (Hauswiesner et al., 2011) or animation (Aitpayev and Gaber, 2012).

2 Related Work

In general, RGB-D reconstruction approaches can be subdivided into online and offline approaches. Online algorithms use subsequent images and build an updated reconstruction with each new frame. In contrast, offline approaches use a complete sequence of images and try to find directly a reconstruction based on all images. In the given literature several approaches for offline non-rigid reconstruction were proposed. Many approaches use an extended non-rigid version of ICP to allow for non-rigid deformations (Brown and Rusinkiewicz, 2007). Often they model the surface according to the as-rigid-aspossible principle (Sorkine and Alexa, 2007). Quasirigid reconstruction was proposed in (Li et al., 2013) and others make use of known human kinematics (Zhang et al., 2014). (Dou et al., 2013) utilize multiple fixed cameras by fusing all depth images into a novel directional distance function representation.

Most online approaches in the literature target on rigid reconstruction. A very famous algorithm is KinectFusion (Newcombe et al., 2011), which was the first approach for real-time 3D scanning with a depth camera. This algorithm was extended in several publications, trying to overcome its limitations (Whelan et al., 2012). Other algorithms target on the pose estimation of the camera (odometry), but use these poses later for reconstruction. A famous approach for RGB-D odometry is DVO (Kerl et al., 2013), which was later extended for given applications or cameras (Wasenmüller et al., 2016a). The first algorithms for non-rigid online reconstruction were proposed very recently. The first approach was DynamicFusion (Newcombe et al., 2015), which extends KinectFusion by a warping field to model the nonrigid deformation. Later, this was extended in VolumeDeform (Innmann et al., 2016) by making shape correspondences more robust by SIFT features.

3 Algorithm

In this section we motivate and explain our novel algorithm for extending rigid to non-rigid RGB-D reconstruction. An overview of the algorithm is given in Figure 2. After presenting the basic idea in Section 3.1, we explain the model preparation (shown in blue in Figure 2). In Section 3.2 we propose the model processing, which is highlighted in red in Figure 2.

3.1 Idea

The basic idea of our novel algorithm is to extend an existing rigid RGB-D reconstruction by modeling explicitly the non-rigid transformation. Hence, we try to reconstruct an object under the assumption of being rigid and store the current non-rigid transformation *nrt* in addition. The non-rigid transformation has the task to transform the current state of the scene into a global rigid representation. The central challenge is to estimate the non-rigid transformation nrt especially in case of larger displacements. A straight forward approach would be to apply a scene flow algorithm, which is designed for large displacements (Hornacek et al., 2014). However, these approaches require a high computation time and do currently not have a sufficient robustness to cope with arbitrary scenes. Therefore, we make use of fast (real-time)

RGB-D scene flow algorithms (Jaimez et al., 2015), which are indeed suitable for small displacements. To cope with larger displacements we propose to store the non-rigid transformation *nrt* incrementally. This means, we compute for each new frame *n* the current non-rigid transformation *nrt_n* and apply it to the global rigid model for the next frame. Since the nonrigid transformations do not change rapidly, we can compute it incrementally.

In our algorithm we propose to model the nonrigid-transformation nrt as a warp field in the image space, representing the transformation for each pixel in the current frame. To speed-up the computation and application of such a warp field we utilize a sparse warp field. This means, we sample the field by sparse points and interpolate between them. The reconstruction pipeline works then as follows in each iteration: As an input we use the newly captured frame *n* as well as the global rigid model, which was created out of n-1 frames. First, we need to prepare the reconstructed rigid model to fit a new input frame n. Therefore, we transform the model into the camera view of the previous frame n-1 and apply the non-rigidtransformation nrt_{n-1} . Thereafter, the prepared model and the new frame should be similar in terms of their geometric shape. In order to determine slight differences between them we apply a RGB-D scene flow algorithm and receive dense correspondences. These correspondences are used in the model processing to estimate the new camera pose, to compute the updated non-rigid-deformation nrt_n and to update the rigid scene reconstruction. We detail these steps in the following sections.

3.2 Model Preparation

In this work we utilize the Microsoft Kinect v2 as an RGB-D camera, since it is currently widely spread and has overall a reasonable quality. In addition, it has a global shutter which is perfectly suited for moving scenes. However, the depth images contain socalled flying pixels close to depth discontinuities due to the underlying Time-of-Flight (ToF) technology (Fürsattel et al., 2016). A sophisticated approach for removing these pixels including the remaining noise is required. In the literature several image filtering (Kopf et al., 2007) and superresolution (Cui et al., 2013) technologies were proposed. For this work we decided to follow the approach of (Wasenmüller et al., 2016b) due to its low runtime and high quality results. The idea of this approach is to combine *m* subsequent depth images to a single noise-free image. Therefore, the *m* subsequent depth images are aligned by the registration algorithm ICP (Besl and McKay, 1992). For our reconstruction pipeline we use m = 3 subsequent depth images and assume negligible non-rigid movement between them. The aligned depth images can be fused by the approach described in (Wasenmüller et al., 2016b).

The model preparation (shown in blue in Figure 2) is the process of transforming the global rigid model in such a way that its geometry is similar to a newly captured frame. Since no information about the frame *n* is known, we try to simulate the frame n-1, which was analyzed. One can assume that the geometry of the frames *n* and n-1 is quite similar, since the camera has a high frame rate and the movements in the application scenario are relatively small. Thus, we transform the rigid model into the pose of the previous camera frame n-1 and back-project it into the image plane. This has mainly two reasons: First, we need a 2D representation of the model and second we stored the non-rigid-transformation nrt in the image space. After that, we can apply the non-rigid transformation *nrt* that we estimated in the previous iteration. Since *nrt* was stored as a sparse warp field, we use the exact transformation for the image centers and interpolate the transformations in between them.

The result is a frame, whose geometry is similar to the frame n - 1. One might argue that using the frame n - 1 directly would have had the same effect, but with the proposed model preparation a transformation from the frame n - 1 to the rigid model is known. This transformation is essential to insert the new frame n into the rigid model. In the next step a RGB-D scene flow between the transformed model and the new frame n is applied. As motivated in Section 3.1 we use the RGB-D scene flow algorithm of (Jaimez et al., 2015). The result are dense correspondences between the two input models.

3.3 Model Processing

In the model processing three central computations are performed: the computation of the new camera pose, the computation of the non-rigid-transformation nrt_n for the next iteration and the update of the rigid model. These three steps are detailed below.

The estimation of the camera pose of frame *n* is required for the subsequent iteration as well as for the non-rigid transformation computation. In our reconstruction pipeline we estimate the camera pose based on the scene flow result and the non-rigid transformation nrt_{n-1} using RANSAC (Fischler and Bolles, 1981). Hence, we estimate the camera movement with respect to the rigid object under pose n - 1. That has the advantage that compensating non-rigid transformations nrt are not considered and also the influ-

Table 1: Quantitative evaluation of the proposed algorithm on the rigid CoRBS benchmark (Wasenmüller et al., 2016c). A visual evaluation is provided in Figure 3.

	KinectFusion		Ours	
	mean	RMSE	mean	RMSE
E5	0.017	0.026	0.014	0.023
D2	0.018	0.027	0.016	0.023
H2	0.015	0.025	0.013	0.022

ence of estimation errors is minimized. Estimating the camera pose with RANSAC by using point correspondences is a reliable method (from our experience) unless the non-rigid transformations get to large (> 10cm). The traditional ICP-based camera pose estimation – like e.g. in KinectFusion – can also be applied here, but leads to less accurate results.

The next step is the computation of the non-rigid transformation nrt_n for the next iteration. We perform this computation by determining the start and end points of the nrt_n in the respective point clouds. Since nrt_n is computed with respect to the frame n, the starting points for nrt_n must be set according to the corresponding pose. In order to do so we transform the global rigid model with the camera pose nand back-project all points into the image plane. This gives us the starting points for nrt_n , while the end points are projected depth values of frame n. The correspondences between the start and end points can be determined by following the non-rigid transformation nrt_{n-1} of the previous frame n-1 together with the scene flow estimation. Due to occlusions it might happen that for some points these correspondences can not be estimated. But, under the as-rigid-aspossible assumption (Sorkine and Alexa, 2007) these correspondences can be propagated out of the local neighborhood. As motivated in Section 3.1 we use a sparse warp field to represent the non-rigid transformation nrt_n . Thus, we estimate the nrt_n for patches in the image space with RANSAC using the estimated start to end point correspondences. For each patch we estimate a single transformation (consisting of translation and rotation), which can be interpolated between the patch centers. In our reconstruction pipeline we use an uniform distribution of the patches. Using the sparse warp field accelerates the runtime clearly. Since the estimation of nrt_n depend heavily on nrt_{n-1} and also the results are quite similar, this is more an incremental update than a new calculation.

The last step in each iteration is to update to global rigid model with the new measurements of frame n. Obviously, they cannot be inserted directly due to the non-rigid movements in the scene. In order to insert new measurements correctly we try to compensate all differences to the rigid model, which were intro-

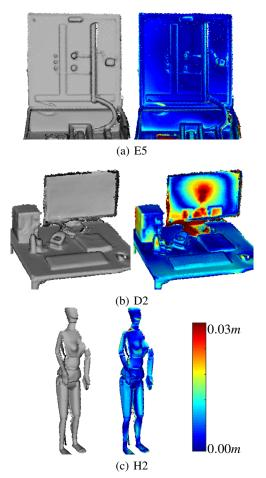



Figure 3: Evaluation on the rigid CoRBS benchmark (Wasenmüller et al., 2016c). The left side shows the reconstruction and the right side a color-coded comparison to the ground truth. Quantitative values are given in Table 1.

duced by non-rigid movements. The combination of the scene flow estimation and the non-rigid transformation nrt_{n-1} contains these non-rigid movements. Starting from the projected depth points of the frame *n* we translate these points with the inverse scene flow. This gives us a geometrically similar representation to the prepared model (cp. Section 3.2). With a nearest neighbor search we can find the corresponding points between these two models. Based on that we can also inverse the (in the beginning of the iteration) applied non-rigid transformation nrt_{n-1} . As a result we receive the input frame *n* transformed in such a way that it corresponds to the global rigid model in the cameras pose n-1. Since also the pose n-1 is known, the points can be consistently inserted into the model. For the representation of the global rigid model we use the truncated signed distance function (TSDF) like many rigid reconstruction pipelines (e.g. KinectFusion (Newcombe et al., 2011)). This representation



(b) frame 300 (a) frame 1 (c) comparison

(e) frame 300

(f) comparison

Figure 4: Evaluation of the proposed algorithm on two non-rigid human body scenes. In both sequences the arms are moved for up to 5cm. The images show the reconstructed global rigid model after the given number of frames. Despite the movement, the reconstructed model stays rigid as confirmed in the comparison plots between the first frame and frame 300.

has the advantage to remove remaining noise and to provide a smooth surface. After that step the next iteration with the input frame n + 1 starts.

4 **Evaluation**

For the evaluation we use two different categories of data. First, we use the rigid CoRBS benchmark (Wasenmüller et al., 2016c) in order to show the functionality and accuracy of our reconstruction pipeline in the rigid case. Second, we use non-rigid sequences of human bodies in order to show the functionality of the proposed algorithm.

The rigid CoRBS benchmark (Wasenmüller et al., 2016c) contains several image sequences of rigid scenes together with a ground truth reconstruction of the scene geometry. We use this benchmark in order to show the full functionality of the proposed incremental non-rigid transformation nrt. Ideally, the nrt transformation should always be zero in these sequences. In our evaluation experiments we achieved very small nrt transformation, caused by minor measurement and estimation errors. Inaccurate estimations get corrected in the subsequent iteration of the reconstruction pipeline. Table 1 provides a quantitative evaluation of the computed reconstructions against a ground truth. The accuracy achieves state-of-the-art performance with an average error of 15mm. In Figure 3 this comparison is visualized. The main parts of the three scenes are reconstructed correctly. Only the black screen contains errors due to imprecise raw depth measurements (Wasenmüller et al., 2016b). From these experiments we can conclude that the proposed reconstruction works properly and accurately for rigid scenes.

Furthermore, we try to evaluate the novel algorithm for a non-rigid scene. Unfortunately, for nonrigid scenes no benchmark with ground truth geometry is existing. This makes it difficult to perform a quantitative evaluation and to compare the algorithm against other state-of-the-art approaches. Thus, we recorded own scenes of human bodies with different kinds of movement (e.g. moving arms, moving belly, etc.) and perform a visual evaluation like recent related publications in this field. The persons in Figure 4 move their arms for up to 5cm during capturing. The camera moves around the persons. The first image shows the initial frame, which defines the pose of the global rigid model. The second image shows the reconstructed global rigid model after 300 iterations. In between these frame the camera moved as well as the persons moved non-rigidly. In oder to verify the rigidity between these two models we visualize their geometric difference in the third image. The difference is in most positions below 1cm, which is the raw measurement accuracy (Wasenmüller et al., 2016b).

Thus, we can conclude that our novel algorithm is able to reconstruct rigid models out of non-rigid scenes. During our evaluation we tested several datasets with different amount of non-rigid movement. We realized that the novel algorithm can handle non-rigid movements of up to 5cm; afterwards the reconstruction accuracy decreases clearly.

Conclusion 5

In this paper, we proposed a novel non-rigid RGB-D reconstruction pipeline, which was adapted from a state-of-the-art rigid reconstruction algorithm. We showed that it is possible to reconstruct a global rigid model under non-rigid movements in the scene, by explicitly estimating and considering the non-rigid transformation *nrt* of the scene. We proposed a novel image based sparse warp field to compute, store and apply this transformation efficiently. In the evaluation we showed that the reconstruction achieves state-ofthe-art accuracy for rigid scenes and is able to reconstruct non-rigid scene with up to 5cm movement.

ACKNOWLEDGEMENTS

This work was partially funded by the Federal Ministry of Education and Research (Germany) in the context of the Software Campus in the project Body Analyzer. We thank the Video Analytics Austria Researchgroup (CT RTC ICV VIA-AT) of Siemens – especially Michael Hornacek and Claudia Windisch – for the fruitful collaboration.

REFERENCES

- Aitpayev, K. and Gaber, J. (2012). Creation of 3d human avatar using kinect. Asian Transactions on Fundamentals of Electronics, Communication & Multimedia.
- Besl, P. J. and McKay, N. D. (1992). Method for registration of 3-d shapes. In *Robotics-DL tentative*.
- Brown, B. J. and Rusinkiewicz, S. (2007). Global nonrigid alignment of 3-d scans. In ACM Transactions on Graphics (TOG).
- Cui, Y., Schuon, S., Thrun, S., Stricker, D., and Theobalt, C. (2013). Algorithms for 3D shape scanning with a depth camera. *IEEE Transactions on Pattern Analysis* and Machine Intelligence (PAMI).
- Dou, M., Fuchs, H., and Frahm, J.-M. (2013). Scanning and tracking dynamic objects with commodity depth cameras. In *IEEE International Symposium on Mixed and Augmented Reality (ISMAR)*. IEEE.
- Fischler, M. A. and Bolles, R. C. (1981). Random sample consensus: a paradigm for model fitting with applications to image analysis and automated cartography. *Communications of the ACM*.
- Fürsattel, P., Placht, S., Balda, M., Schaller, C., Hofmann, H., Maier, A., and Riess, C. (2016). A comparative error analysis of current time-of-flight sensors. *IEEE Transactions on Computational Imaging*.
- Hauswiesner, S., Straka, M., and Reitmayr, G. (2011). Free viewpoint virtual try-on with commodity depth cameras. In *International Conference on Virtual Reality Continuum and Its Applications in Industry*. ACM.
- Hornacek, M., Fitzgibbon, A., and Rother, C. (2014). Sphereflow: 6 dof scene flow from rgb-d pairs. In IEEE Conference on Computer Vision and Pattern Recognition (CVPR).

- Innmann, M., Zollhöfer, M., Nießner, M., Theobalt, C., and Stamminger, M. (2016). VolumeDeform: Realtime volumetric non-rigid reconstruction. In *European Conference on Computer Vision (ECCV)*.
- Jaimez, M., Souiai, M., Gonzalez-Jimenez, J., and Cremers, D. (2015). A primal-dual framework for real-time dense rgb-d scene flow. In *IEEE International Conference on Robotics and Automation (ICRA)*.
- Kerl, C., Sturm, J., and Cremers, D. (2013). Dense visual slam for rgb-d cameras. In *International Conference* on *Intelligent Robot Systems (IROS)*.
- Kopf, J., Cohen, M. F., Lischinski, D., and Uyttendaele, M. (2007). Joint bilateral upsampling. In ACM Transactions on Graphics (TOG). ACM.
- Li, H., Vouga, E., Gudym, A., Luo, L., Barron, J. T., and Gusev, G. (2013). 3d self-portraits. *ACM Transactions* on Graphics (TOG).
- Newcombe, R. A., Fox, D., and Seitz, S. M. (2015). DynamicFusion: Reconstruction and tracking of nonrigid scenes in real-time. In *IEEE Conference on Computer Vision and Pattern Recognition (CVPR).*
- Newcombe, R. A., Izadi, S., Hilliges, O., Kim, D., Davison, A. J., Kohi, P., Shotton, J., Hodges, S., and Fitzgibbon, A. (2011). KinectFusion: Real-time dense surface mapping and tracking. In *IEEE International Symposium on Mixed and Augmented Reality (ISMAR)*.
- Sorkine, O. and Alexa, M. (2007). As-rigid-as-possible surface modeling. In Symposium on Geometry Processing (SGP).
- Wasenmüller, O., Ansari, M. D., and Stricker, D. (2016a). DNA-SLAM: Dense Noise Aware SLAM for ToF RGB-D Cameras. In Asian Conference on Computer Vision Workshop (ACCV workshop). Springer.
- Wasenmüller, O., Meyer, M., and Stricker, D. (2016b). Augmented Reality 3D Discrepancy Check in Industrial Applications. In *IEEE International Symposium* on Mixed and Augmented Reality (ISMAR). IEEE.
- Wasenmüller, O., Meyer, M., and Stricker, D. (2016c). CoRBS: Comprehensive RGB-D Benchmark for SLAM using Kinect v2. In *IEEE Winter Conference* on Applications of Computer Vision (WACV).
- Wasenmüller, O., Peters, J. C., Golyanik, V., and Stricker, D. (2015). Precise and Automatic Anthropometric Measurement Extraction using Template Registration. In International Conference on 3D Body Scanning Technologies (3DBST).
- Whelan, T., Kaess, M., Fallon, M., Johannsson, H., Leonard, J., and McDonald, J. (2012). Kintinuous: Spatially extended KinectFusion. In RSS Workshop on RGB-D: Advanced Reasoning with Depth Cameras.
- Zhang, Q., Fu, B., Ye, M., and Yang, R. (2014). Quality dynamic human body modeling using a single low-cost depth camera. In 2014 IEEE Conference on Computer Vision and Pattern Recognition. IEEE.